



AN AFFILIATE OF THE UNIVERSITY OF MARYLAND
MARLENE AND STEWART GREENEBAUM
COMPREHENSIVE CANCER CENTER

You can live healthier, to avoid or prevent a recurrence of cancer. **We can help.**

It's a well-known fact that eating well and staying active can promote your overall health and wellness and lower your risks for cancer...but did you know these same changes might also help keep your cancer from returning?

When health experts reviewed the available science on diet and survivorship, they concluded that the following dietary guidelines help prevent cancer—and may guard against its return. This is especially important because it is known that a healthy lifestyle can:

- · Prevent weight gain
- · Increase your stamina
- · Boost your immune system
- · Help control your blood sugar

This guide offers simple tips to help you make healthy choices and set goals for making changes that can improve your health and help you live a longer life. The information included is adapted from the American Institute of Cancer Research and the American Cancer Society.

If you have any questions about the information in this guide, please feel free to contact our health and wellness experts at The Barbara L. Posner Wellness & Support Center by calling 410-427-2598. When you call, be sure to ask about the nutritional health, exercise and holistic healing programs we offer to support your ongoing and lifelong recovery. You can also learn more about the Posner Wellness Center programs and offerings by visiting us online at umstjoseph.org/cancerwellness.

Wishing You Good Health,

The Cancer Care Team at The Cancer Institute University of Maryland St. Joseph Medical Center 7501 Osler Drive, Towson MD 21204

Weight and Cancer

Research conducted over the last few years has established the importance for cancer survivors to maintain a healthy weight. Several studies have shown a link between being overweight and the increased risk of developing many types of cancer:

- Breast
- Colon and rectum
- Esophagus
- Endometrium (lining of the uterus)
- Kidney
- Pancreas



Further, weight loss has shown to lower the risk of some cancers, including breast cancer after menopause. People who are overweight or obese are encouraged to lose weight to help discourage cancer growth.

How can I maintain a healthy weight?

You can maintain a healthy weight by balancing the amount of energy (calories) you consume from foods and drinks with the amount of energy you use for physical activity. If you consume more calories than you use in physical activity, this can lead to weight gain over time. To lose this excess weight, you should:

- Reduce the number of calories you consume daily
- Increase your physical activity

What is a healthy weight?

A healthy weight is expressed in terms of a body mass index (BMI). This is the measure of your body fat based on your weight in relation to your height. The BMI is a simple tool used to screen for weight categories such as "Underweight," "Normal" (or healthy weight), "Overweight," "Obese" and "Extreme Obesity." The BMI also helps determine whether your weight is putting you at an increased risk for health problems like cancer, heart disease and diabetes.

BMI is calculated by dividing your weight in kilograms by your height in meters squared (BMI = kg/m2). Based on this calculation, BMI can be classified as follows:

- Underweight BMI range of less than 18.5
- Health weight BMI range of 18.5 to 24.9
- Overweight BMI range of 25 to 29.9
- Obese BMI range of 30 and over

To determine your BMI, use the BMI chart below.

- 1. Use your finger to find your height on the left-hand column.
- 2. Once you have found your height, look for the weight closest to your current weight). The top column above your weight is your BMI and the bottom column below your weight is your weight category.

三天//// 一大/5	E THE	ALC:		W Shirt				C.W.	ME.		沙艇			Body 1	NE P	SS	<u>nde</u>	X	Mass Index Table		J R			I Z Z I	I E XII			- 7/207			1		Del Sin	
			Nor	Normal			0		verweight	#		-	Obese	φ									Ω	Extreme Obesity	e Ob	esity	_							
BMI	19	20	21	22 ;	23 24		25 26	3 27	, 28	3 29	30	જ	32	33	34	35	36	37	88	39	40 4	4	42 43	4	45	2 46	3 47	84	49	20	51	52	ಬ	22
Height (inches)	6														Body	Weig	Body Weight (pounds)	spunc	<u>~</u>															
28	91	96	100	105 1	100 105 110 115		119 124	4 129	9 134	4 138	3 143	3 148	153	158	162	167	172	177 181		186	191 18	196 20	201 205	5 210	0 215	5 220	0 224	1 229	234	239	244	248	253	258
29	94	66	104	109 1	114 119		124 128	8 133	3 138	8 143	3 148	153	158	163	168	173	178	183	188 1	193 1	198 2	203 20	208 212	2 217	7 222	2 227	7 232	2 237	7 242	247	252	257	262	267
09	26	102	. 101	112 1	118 123		128 133	3 138	8 143	3 148	3 153	3 158	163	168	174	179	184	189	194 1	199 2	204 20	209 2	215 220	0 225	5 230	0 235	5 240) 245	5 250	255	261	266	271	276
61	100	106	=======================================	116 1	122 127		132 137	7 143	3 148	8 153	3 158	3 164	169	174	180	185	190	195	201	206 2	211 2	217 22	222 227	7 232	2 238	8 243	3 248	3 254	1 259	264	. 269	275	280	285
62	104	109	115	120 1	126 131		136 142	2 147	7 153	3 158	3 164	169	175	180	186	191	196	202	207 2	213 2	218 2	224 22	229 235	5 240	0 246	6 251	1 256	3 262	267	273	278	284	289	295
63	107	113 118	118	124 1	130 135		141 146	6 152	2 158	8 163	3 169	175	180	186	191	197	203	208 2	214 2	220 2	225 23	231 23	237 242	2 248	8 254	4 259	9 265	5 270	278	282	287	293	299	304
64	110	116 122		128 1	134 140	10	145 151	1 157	7 163	3 169	9 174	180	186	192	197	204	500	215 2	221	227 2	232 23	238 24	244 250	0 256	6 262	2 267	7 273	3 279	3 285	291	296	302	308	314
99	114	120	126	132 1	138 144		150 156	6 162	2 168	8 174	180	186	192	88	204	210	216	222	228 2	234 2	240 2	246 29	252 258	8 264	4 270	0 276	6 282	288	3 294	300	306	312	318	324
99	118	124	130	136 1	142 148		155 161	1 167	7 173	3 179	9 186	192	198	204	210	216	223	229 2	235 2	241 2	247 2	253 26	260 266	6 272	2 278	8 284	4 291	1 297	7 303	300	315	322	328	334
29	121	127	134	140 1	146 153		159 166	6 172	2 178	8 185	5 191	198	204	211	217	223	230	236 2	242 2	249 2	255 20	261 26	268 274	4 280	0 287	7 293	3 299	306	3 3 1 2	319	325	331	338	344
89	125	131 138	138	144	151 158		164 171	1 177	7 184	4 190	197	, 203	210	216	223	230	236	243 2	249 2	256 2	262 20	269 27	276 282	2 289	9 295	5 302	2 308	3 315	322	328	335	341	348	354
69	128	135 142	142	149 1	155 162		169 176	6 182	2 189	9 196	3 203	3 209	216	223	230	236	243	250 2	257 2	263 2	270 2	277 28	284 291	1 297	7 304	4 311	1 318	3 324	331	338	345	351	358	365
20	132	139 146		153 1	160 167		174 181	1 188	8 195	5 202	2 209	9 216	222	229	236	243	250	257 2	264 2	271 2	278 28	285 29	292 299	906 6	6 313	3 320	0 327	334	341	348	355	362	369	376
71	136	143	150	157 1	165 172		179 186	6 193	3 200	0 208	3 215	5 222	229	236	243	250	257	265 2	272	279 2	286 29	293 30	301 308	8 315	5 322	2 329	9 338	3 343	351	358	365	372	379	386
72	140	147	154	162 1	169 177		184 191	1 199	9 206	6 213	3 221	228	235	242	250	258	792	272 2	279 2	287 2	294 30	302 30	309 316	6 324	4 331	1 338	8 346	353	361	368	375	383	390	397
73	144	151 159		166 1	174 182		189 197	7 204	4 212	2 219	9 227	, 235	242	250	257	265	272	280 2	288 2	295 3	302 3	310 3.	318 325	5 333	3 340	0 348	8 355	5 363	3 371	378	386	393	401	408
74	148	155 163		171	179 186		194 202	2 210	0 218	8 225	5 233	3 241	249	256	264	272	780	287	295 3	303 3	311 3	319 32	326 334	4 342	2 350	0 358	8 365	5 373	381	386	396	404	412	420
75	152	160 168	168	176 1	184 192		200 208	8 216	6 224	4 232	2 240	248	256	264	272	279	287	295	303 3	311 3	319 3,	327 33	335 343	3 351	1 359	9 367	7 375	383	391	336	407	415	423	431
92	156	164	172	180 1	189 197		205 213	3 221	1 230	0 238	3 246	254	263	271	279	287	295	304	312 3	320 3	328 33	336 34	344 353	3 361	1 369	9 377	7 385	394	402	410	418	426	435	443
						1																ı	ı	ı	ı	ı	ı	ı	ı	ı	ı	l	ı	ı

Source: Adapted from Clinical Guidelines on the Identification, Evaluation, and Treatment of Overweight and Obesity in Adults. The Evidence Report.

Physical Activity

Research shows that getting at least 30 minutes of moderate physical activity every day lowers cancer risk.

Physical activity helps to lower cancer risk in several ways

- Regular activity helps keep hormone levels healthy; some hormones can increase cancer risk if their levels get too high.
- Being active may strengthen the immune system.
- Our digestive system benefits from regular exercise, possibly because it helps to prevent constipation.
- Staying physically active can help you avoid weight gain. This is important because too much body fat increases the risk for many types of cancer.



- High amounts of time spent sitting link to being overweight or obese. Working in walking
 or mini stretching/exercise breaks when sitting for long periods may help with weight
 management.
- Some research suggests moving throughout the day, in addition to at least 30 minutes of moderate activity, may also help reduce cancer risk.
- Emerging evidence links more sitting time to larger waist size and high blood sugar, which are markers that may promote several types of cancer.

Getting started - Find an activity you enjoy

- Your activity could be as simple as a daily walk or jog, an exercise video, or a family bike ride. By choosing something you like to do, you're more likely to keep it up!
- Think about an activity you used to enjoy doing dance, yoga, tennis or swimming.
- If you want to try something new, like martial arts or dragon boating, find a local class or organization to get started.

Start where you are

- Begin your exercise realistically. If you haven't run for years, start with a few minutes of light running and alternate with a few minutes of walking.
- Gradually add in more minutes and then make it more intense when you're ready.
- Keeping track of your progress can be fun and motivational. Try a fitness tracker and share with friends, or keep your own paper and pencil journal.

Sneak it in

- While you're waiting to meet someone, take a few minutes to walk around the block, or go up and down a few flights of stairs.
- If you ride public transportation, boost steps by getting off one stop sooner or getting on one stop later.
- At your workplace, walking time can add up. Use stairs whenever possible, and try to take the long way to the break room or to a meeting when you can.




What Should I Eat?

After cancer treatment, eating a healthy diet and adding physical activity will help you maintain a healthy weight. It may be difficult for you to decide what meal plan is best for you. Consulting with a dietitian may help you develop the best eating plan.

The general guidelines for a healthy diet for cancer survivors emphasize:

- Focusing on plant based foods
- Eating at least 2 ½ cups of vegetables and fruits each day
- Choosing whole grains instead of refined grain products
- Limiting how much processed meat and red meat you eat



Plant-based foods

Plant-based foods are rich in

nutrients such as vitamins, minerals, antioxidants, phytochemicals and fiber. These nutrients are essential to good health. Examples of plant-based foods include:

- Fruits
- Vegetables
- Beans, peas and soybeans
- Whole-grain bread, cereal, rice and pasta
- Olives, nuts and seeds
- Canola oil and olive oil

Fruits and vegetables

Fruits and vegetables are low in calorie and fat, which makes them a great addition to your healthy eating regimen. Consider making a daily goal to eat about 2 ½ cups of vegetables and fruits each day. Adding fruits and vegetables to your diet is also a great way to add color, flavor and texture.

Fruits and vegetables can be eaten raw, grilled, steamed or baked, or pureed into delicious smoothies. Try new fruits and vegetables you have never tried before! Visit your local farmers market or grocery store to choose from a variety of in-season options.

What counts as a serving of fruit or vegetable?

FRUITS

VEGETABLES





Tips on how to add more fruits and vegetables to your diet

- Add vegetables to your soups and broths.
- Add your favorite vegetables to your omelet. Try adding spinach, tomatoes, broccoli, peppers or onions.
- At breakfast, add your favorite fruit to your hot or cold cereal, yogurt, pancake or waffle.
- Make half your plate veggies and fruits.
- Have frozen vegetables on hand for stir-fries and side dishes.
- Try adding a fruit to your snack, like banana or apple slices with peanut butter.

Whole grains

Whole grain products are made with the entire seed of a plant, unlike refined grain products that have been processed to remove parts of the seed (bran and germ). Whole grains are healthier because they provide more fiber and nutrients. The American Institute of Cancer Research (AICR) recommends consuming 30 grams of fiber per day.

Consuming whole grains as part of a healthy diet may:

- Reduce the risk of heart disease and cancer
- Reduce constipation due to the high fiber content
- Help with weight management
- Help with bone- and immune system building



- Whole wheat flour
- Bulgur and buckwheat
- Oatmeal, whole oats and rolled oats
- Whole cornmeal

- Brown and wild rice
- Quinoa
- Whole grain barley, corn, sorghum, rye and triticale

To maintain a healthy diet, aim to make at least half your grains whole grains. This means you should try to eat at least 3 servings of whole grains each day. What counts as a serving of whole grain?

- ½ cup cooked brown rice or other cooked
 1 slice 100% whole grain bread grain
- ½ cup cooked 100% whole-grain pasta
- 1 ounce uncooked whole grain pasta, brown rice or other grain
- 1 very small (1 oz.) 100% whole grain muffin
- ½ cup cooked hot cereal, such as oatmeal
 1 cup 100% whole grain ready-to-eat cereal

How to shop for whole grain products

When shopping:

- Check the ingredients list on the food label and only choose products that list whole grain products first.
- Choose wheat products that claim to be made with "100% whole wheat" or "100% whole grain." Bread should provide a minimum of 3 grams of fiber per slice.
- Avoid products that claim to be made with "100% wheat, multi-grain, stone-ground, bran, cracked wheat or seven grain."
- A brown color does not mean a product is whole grain. Always read the ingredients list on the food label!
- High-fiber foods contain more than 5 grams of fiber per serving.



Tips on how to substitute whole grains for refined grains

- When shopping for grains, choose whole wheat bread, pasta, macaroni, brown rice and wild rice instead of white bread, rice, pasta or macaroni.
- When making soups and stews, add whole grains like barley.
- Add rolled oats to your yogurt.
- Bake your corn bread, corn muffin, and corn cakes using whole corn meal.
- Use rolled oats or unsweetened whole grain cereal when making breading and bread stuffing.
- Substitute whole wheat or oat flour for up to half of the flour required in recipes for making pancakes, muffins, cookies and quick breads.

Avoid processed meats and limit red meats

What are processed meats?

Meat is processed to either improve taste or extend its shelf life. Research shows that any amount of processed meat eaten regularly increases the risk of stomach and colorectal cancer; AICR recommends saving these for special occasions only.

Processed meats are meats preserved by:

- Curing
- Salting
- Fermenting
- Smoking
- Drying

Examples of processed meats include:

- Hot dogs, sausages, salami
- Smoked meat
- Beef jerky
- Bacon, ham
- Salted and cured meat
- Corned beef

What are red meats?

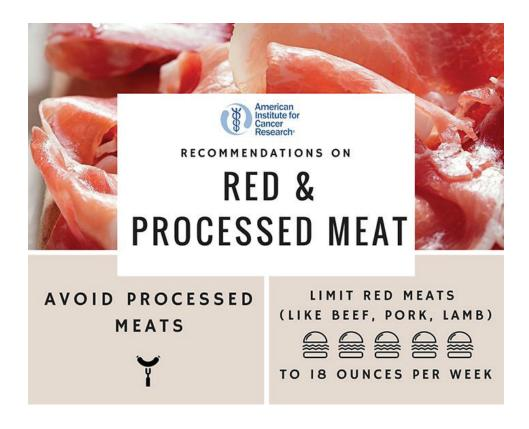
Red meats are meats that are red in color when raw. When cooked, red meats change to a dark brown color. Examples of red meats include beef, pork, lamb and goat.

Although red meats contain high levels of iron, zinc and B complex vitamins, they also have a high fat content, which can cause weight gain and heart disease.

Several studies have shown an increased risk of colorectal, pancreatic and prostate cancer. For this reason, if you do eat red meat, choose lean cuts and eat smaller portions.

Tips on how to limit your intake of processed and red meats

- Choose fish, lean poultry and beans in place of beef, pork and lamb.
- Prepare meat by baking, broiling or poaching rather than frying or charbroiling.
- Add soy, beans or peas as a main dish in place of processed or red meats.
- Try a meatless meal one or two times a week.
- When shopping for meat, choose lean cuts like:
 - Beef: Top sirloin, top loin, chuck shoulder, round steak and roasts
 - Pork: Pork loin, tenderloin, center loin, ham
 - Ground beef: lean ground beef
- Read the nutrition fact label on packaged food to choose products with less fat, trans fat and saturated fat content.



How to Read a Nutrition Facts Label



Start with the serving size and servings per container

- Compare the amount you actually eat to the serving size listed on the label.
- If you eat more than the serving size listed, you will end up with more calories than listed on the food label.

Amount per serving calories

This tells you how many calories are in a serving. On this sample label, a serving size of 2/3 cup contains 230.

% Daily value

This tells you how much a nutrient in a serving of food contributes to a daily diet, assuming a person is consuming 2,000 calories per day.

- Choose foods with 5% or less daily values for saturated fats, trans fat, cholesterol and sodium.
- Choose whole grain products with higher daily values and less added sugar.
- Choose foods with 20% or more daily values for vitamin D, calcium, iron, and potassium.

Ingredients list

Ingredients lists are displayed in descending order by weight. Those ingredients with the largest weights are listed first. Reading the ingredients lists will help you identify food products that are high in items you want to avoid. For example, if you want to limit your sodium intake, avoid food products that list sodium first on the ingredient list.

Understanding the Terms on Packaged Food Labels

Reading packaged food labels is hard to do because the facts are not always clear. Below are examples of some commonly used terms on food labels:

Calories

Calorie-free:

Less than 5 calories per serving

Low-calorie:

40 calories or less per serving

Diet:

At least 40 percent less calories than a similar food (20 percent less calories if it is a liquid)

• Light or Lite:

Food has been changed to contain $\frac{1}{3}$ fewer calories or $\frac{1}{2}$ the fat. It can also mean that the sodium content of a low-calorie, low-fat food has been cut by 50 percent.

Fat and cholesterol

- Low fat: 3 grams or less of fat per serving
- Fat free: Less than 0.5 grams of fat per serving
- Low saturated fat: 1 gram or less of saturated fat per serving
- Saturated fat free: Less than 0.5 grams of saturated fat per serving
- Trans fat free: Less than 0.5 grams of trans fat per serving
- Low cholesterol: 20 milligrams or less of cholesterol and 2 grams or less of saturated fat
- Cholesterol free: Less than 2 milligrams of cholesterol per serving and 2 grams or less of saturated fat
- Percentage (%) fat free: This food is already low fat or fat free. It shows how much fat is in 100 grams of food. For example, if 100 grams of food has 2 grams of fat, then the food is 98 percent fat free. If the food is 75 calories, then the 2 grams of fat adds 18 calories (9 calories per gram of fat) or 24 percent of calories from fat.
- Lean and extra lean: Tells about the fat content of meat, chicken, seafood and game.

Extra lean:

- Less than 5 grams of fat
- Less than 2 grams of saturated fat
- Less than 95 milligrams of cholesterol

Lean:

- Less than 10 grams of fat
- Less than 4 grams of saturated fat
- Less than 95 milligrams of cholesterol per serving



Fiber

- High fiber: 5 grams or more per serving
- Good source of fiber: 3 grams or more per serving

Organic

All organic foods meet national organic standards. The labels are:

- 100 percent organic: Only organic ingredients are used.
- Organic: At least 95 percent of the ingredients are organically grown.
- Made with organic ingredients: At least 70 percent of the ingredients used are organically grown.

Sodium

- Low sodium: 140 milligrams or less per serving
- Very low in sodium: 35 milligrams or less per serving
- Salt free: Less than 5 milligrams of sodium per serving

Sugar

- Sugar free: Less than 0.5 grams of sugar per serving
- No added sugar: No sugar has been added, but there may be natural sugar in the food.
- Zero net carbs: Sugar alcohols and fiber have been removed from the total carbohydrate amount in the food.

Other

- Enriched or fortified: Food contains at least 10 percent or more of the daily value of a nutrient than a similar food.
- More: Food has 10 percent or more of the daily value for a nutrient. This is the same for foods that are "fortified," "enriched" and "added."
- Good source of: Food contains 10 to 19 percent of the daily value for a single nutrient.
- High/Rich in/Excellent Source of: Food contains 20 percent or more of the daily value for a single nutrient.
- Healthy: Meets limits on fat, saturated fat and sodium. Contains 480 milligrams or less sodium per serving and has at least 10 percent daily value of one of these nutrients: vitamin A, vitamin C, calcium, iron, protein or fiber.
- Fresh: Never frozen or heated and contains no preservatives. "Fresh frozen" refers to foods that are quickly frozen while still fresh.
- Reduced: Food contains 25 percent less of a nutrient or calories that the regular food; this cannot be claimed if the regular food is already "low" in calories.

Alcohol and Tobacco

Alcohol consumption has been linked to breast cancer and colorectal cancer, but alcohol use and the link to cancer risk needs more research. We do know that drinking alcohol and smoking cigarettes adds to cancer risk and that the more alcohol you drink the greater chance you have of getting cancer and other diseases.

Other disadvantages of drinking alcohol include:

- Alcoholic drinks are high in calories with limited nutritional benefit.
- Excessive alcohol consumption is a leading cause of cirrhosis of the liver
- Obesity
- Heart disease
- Liver cancer and cancers of the gastrointestinal tract, such as cancer of the mouth and esophagus.

What is a serving of alcohol?

If you choose to drink, stick to the recommended limit. The recommended limit for those who choose to consume alcohol is:

- Men 2 servings of alcohol a day
- Women 1 serving of alcohol a day

A serving of alcohol is:

- 5 ounces of wine
- 12 ounces of beer
- 1½ ounces of liquor

Certain groups of people should not drink alcohol at all. These include children, teens, pregnant women, and women who may become pregnant.

Tobacco

If you currently smoke or use tobacco products, talk to your doctor about ways to quit.








Antioxidants

Antioxidants protect cells from damage caused by free radicals. Free radicals are unstable molecules that damage healthy cells, including DNA.

If the DNA of a healthy cell is damaged, it can develop into cancer. Free radicals come from pollution, radiation, sunlight, cigarette smoke, herbicides, alcohol, aging and injury.

Antioxidants are found naturally in foods from plant sources. Examples of antioxidants are:



Vitamin E blocks the formation of cancer and may reduce the size of some tumors. Vitamin E is found in:

- Corn, soybean and safflower oil
- Wheat germ
- Nuts (sunflower seeds, almonds, peanut butter)

Vitamin C protects cells from damage by free radicals and works with Vitamin E. It may also have a role in immunity, bone and collagen formation and protecting the vascular system. Vitamin C is found in:

- Kiwi
- Citrus fruits (oranges, grapefruit, lemons, limes)
- Strawberries
- Cantaloupe
- Broccoli

Selenium is a mineral that helps protect cells from radicals, regulates thyroid function and plays a role in the immune system. Selenium is found in:

- Brazil nuts
- Beef
- Seafood
- Turkey
- · Chicken breast

Zinc helps in wound healing and improves the sense of taste and smell. Zinc is found in:

- Ovsters
- Red meat
- Chicken
- Beans
- Nuts
- Whole grains
- Fortified foods (like breakfast cereal)

Phytochemicals

Phytochemicals play a vital role in a healthy diet and play a major role in preventing and fighting disease in our bodies. Early research hints that they may offer a frontline defense against cancer.

The best way to include phytochemicals in your diet is to eat plant-based foods. The key is to eat a mix—or "rainbow"—of colored fruits and vegetables. Choose whole grains, and eat 5-9 servings of fruits and vegetables every day.

Supplements: Vitamins, Minerals and Herbs

In most cases, the body is better able to use nutrients from food than from dietary supplements. If you wish to take a supplement, a daily multivitamin is a good choice.

How do I choose a multivitamin?

Choose a multivitamin with 100 percent daily value of the nutrients that are listed on the label. Herbal ingredients may interact with other prescription or over-the-counter medicine. Take multivitamins once a day with food. A multivitamin should not take the place of nutrients found in a healthy, well-balanced diet.

Unlike food, the US government does not review the safety of dietary supplements. This includes vitamins, minerals and herbal products. Look for the United States Pharmocopeia (USP) and ConsumerLab (CL) seal to indicate approval by an independent third party organization.

Should I take additional vitamins, minerals, antioxidants or herbal products?

In some cases, excess or high doses of some supplements can be harmful. Some supplements may also interfere with prescriptions or over-the-counter medicine.



Talk to your health care team about any dietary supplements you are taking or to discuss any questions you have, especially those related to possible interactions with current medications. If you are taking blood-thinning medicine, oral chemotherapy or immunotherapy, this is especially important.

There is not enough research data to say if herbal supplements are safe or useful; be sure to talk to your health care team before taking these types of supplements.

What About Soy?

Soy is a plant that is common in the Asian diet. Soy-derived foods include tofu, soy milk, and soy powder, to name a few. The controversy surrounding soy is due to one of its phytochemicals, isoflavone, and the concern related to possible estrogenic effects.

It is not necessary, though, for breast cancer survivors to avoid all types of soy foods. Current research indicates that survivors with an estrogen receptor-positive breast cancer can enjoy whole soy foods like soy milk, tofu, edamame, tempeh and soy nuts.

According to the American Institute for Cancer Research, moderate consumption of whole soy foods, or 1-2 servings per day, does not increase cancer risk, and may actually lower the risk of cancers of the breast and prostate, as well as other cancers.



One serving is:

- 1 cup of soy milk
- ½ cup of cooked edamame
- ½ cup of cooked soy beans
- 1 ounce of soy nuts

Avoid foods made from soy protein powder, soy protein isolate or isolated soy protein, as less is known about these products. These forms of soy are often found in nutrition bars, soy protein powder, many high-protein breads and cereals and vegetarian "meat-less" options, such as certain brands of veggie burgers or soy hot dogs. Be sure to read the ingredient list.

Foods with soy in the name that do not have any phytoestrogen activity and are safe to eat include soybean oil, soy sauce and foods made with soy lecithin.

Nutrition and Activity Quiz

Are you living smart? Take this American Cancer Society (ACS) Nutrition and Activity quiz to assess how you are currently doing. Then use the information provided in this booklet and by the ACS to incorporate nutrition and physical activity into your daily life.

To use this quiz,

- 1. Check "Yes" or "No" next to each question.
- 2. Add up your "Yes" responses.
- 3. Look up your score in the "Scoring" section.

Yes	No	Questions
		I eat at least 2% servings of fruit and vegetables every day.
		I eat whole-grain bread, pasta and cereal instead of refined grain products.
		I try to choose foods low in calories and fat.
		I rarely eat processed or red meat like bacon, hot dogs and sausage.
		I take it easy on pies, cakes, cookies, sweet rolls and doughnuts.
		I rarely add butter, margarine, oil, sour cream or mayonnaise to foods when I'm cooking or at the table.
		I rarely (less than twice a week) eat fried foods.
		I try to maintain a healthy weight.
		I get at least 150 minutes of moderate activity, or 75 minutes of vigorous physical activity weekly.
		I usually take the stairs instead of waiting for an elevator.
		I try to spend most of my free time being active, instead of watching television or sitting at the computer.
		I never, or only occasionally, drink alcohol.

American Cancer Society (www.cancer.org)

Scoring Scale

0-4 "Yes" answers

It's time to make some changes. Your diet is probably too high in calories and fat and too low in plant-based foods such as vegetables, fruits and grains. Talk to your health care provider to review your eating habits and find ways to improve. Set SMART goals for better health.

5-8 "Yes" answers

Not bad! You still have a ways to go, but you're halfway there...Look at your "No" answers to help you decide which areas of your diet need to be improved, or whether your physical activity level should be increased.

9-12 "Yes" answers

Good for you; you're living smart! Keep up the good habits, and keep looking for ways to improve, to help reduce your cancer risk or the risk of recurrence.

Setting goals

If your score indicated the need for diet and lifestyle improvements, the next step is goal setting for better health. Setting goals will help you stay focused. When developing your goals, consider setting "SMART goals."

SMART goals are:

- Specific—Simple, sensible and significant. Make your goals clear. Avoid vague goals.
- Measurable—Attach amounts, dates or times to your goals so you can measure or track your success. Measuring and tracking your success is also a great motivator.
- Attainable—Do not set goals that are impossible for you to achieve. Doing this may demoralize you. Instead, start small and work your way up.
- Relevant—Only set goals that are reasonable and realistic.
- Time-Bound—Set deadlines for each goal.

Now that you know what type of goals to set, it's a good idea to write down your goals. When writing your goals;

- Use positive statements.
- Write why each goal is valuable and important.
- Develop an action plan to help you achieve your goals.
- Start with no more than three goals.

Once you've written down your goals, post them in a visible place. This will help remind you of what you intend to do. Suggested posing spots include:

- Refrigerator
- Computer screen
- Poster board
- Desk
- Bathroom mirror

Examples of goals

- 1. "I will add ¼ cup of dried fruit to my cereal every morning, to eat more fruit every day".
- 2. "After breakfast, I will walk for 30 minutes three times a week, to increase my physical activity."

Use the goal-setting worksheet on the next pages to develop your goals. Remember to talk to your doctor before you begin any exercise regimen.

I can do this!

MY GOAL-SETTING WORKSHEET

The health concerns I want to focus on are:	
Goal 1	
Action steps:	
·	
2	
3	
Deadline:	
Goal 2	
Action steps:	
<u>2</u>	
3	
Deadline:	

Goal 3

Action steps:		
1		
2		
3	 	
o		

Deadline: _____

Notes

Questions for your health care provider



AN AFFILIATE OF THE UNIVERSITY OF MARYLAND MARLENE AND STEWART GREENEBAUM COMPREHENSIVE CANCER CENTER

umstjoseph.org/cancerwellness